

# SPECIAL OLYMPICS BC EVENT PLANNING GUIDE SPEED SKATING SUPPLEMENT

**Updated August 2012** 

# SPECIAL OLYMPICS BC - EVENT PLANNING GUIDE SPEED SKATING JOB DESCRIPTIONS – OFFICIALS



The following officials are required to host a quality speed skating event. All officials should be aware well in advance of the event, what their job involves, the time commitment (specific times the volunteer is required to be available), who they will be working with, and any supplies they may require.

# Primary Officials

## **Meet Coordinator**

Qualifications

- Must have successfully completed the BC Speed Skating Association's Level One Officials Course
- Experience in hosting Speed Skating competitions Generic or Special Olympic

## Responsibilities

- Ultimately responsible for all aspects of the competition
- Responsible for ensuring that the meet is run in accordance with Special Olympics rules and regulations as well as the rules and regulations of the Canadian Speed Skating Associations
- Responsible for putting together the competition information package.
- Responsible for hosting and chairing regular meetings of the competitions' Organizing Committee. (These meetings may take the form of teleconference or in-person depending in the needs of the committee).
- Assist in the appointment of individuals to the protest committee.
- Receiving and verifying entries, setting up program of events
- Overseeing Chief Recorder and ensuring that all paper functions before, during and after a meet are properly carried out, including distribution of results.
- Attend Coach Meeting and note all athlete scratches.

#### Recorder

#### Qualifications

- Must have successfully completed the BC Speed Skating Association's Level One Officials Course
- Experience in hosting Speed Skating competitions Generic or Special Olympic

#### Responsibilities

- Shall assist Meet Coordinator in receiving entries and setting up the program of events.
- Shall compile the official record of the results for each race, (e.g. time, distance, disqualification and points), and determine and record the final standings of each skater.
- The posting of results in the designated area.

#### Referee

# Qualifications

- Must have successfully completed the BC Speed Skating Association's Level One Officials Course
- Experience in hosting Speed Skating competitions Generic or Special Olympic

# Responsibilities

- For the running of the meet during competition
- The disqualification of skaters for any violation of the Special Olympics Canada or Canadian Speed Skating Associations' Rules and Regulations.
- Host the coaches meeting prior to the start of the meet.

#### SPECIAL OLYMPICS BC - EVENT PLANNING GUIDE SPEED SKATING Starter



## Qualifications

- Must have successfully completed the BC Speed Skating Association's Level One Officials Course
- Experience in hosting Speed Skating competitions Generic or Special Olympic

#### Responsibilities

- For the calling of the skaters to the start line.
- Assuming control until a fair start is achieved.
- Remind competitor of the distance before going to the start line.
- Making sure skaters are in proper start position before starting the race.

## **Clerk of Course**

## Qualifications

- Must have successfully completed the BC Speed Skating Association's Level One Officials Course
- Experience in hosting Speed Skating competitions Generic or Special Olympic

## Responsibilities

- Marshalling a minimum of two (2) races in advance calling the names of skaters.
- The checking of each skater's name and bib number prior to the start of the race.
- Ensuring that each skater is wearing the appropriate protective gear.
- The drawing of pegs for start position.
- Ultimately responsible for letting skaters on the ice for a race.

# **Chief Timer**

#### Qualifications

- Must have successfully completed the BC Speed Skating Association's Level One Officials Course
- Experience in hosting Speed Skating competitions Generic or Special Olympic

# Responsibilities

- Responsible for appointing necessary race day timing volunteers, (it is recommended that the Head Timer have approximately 12 volunteers to assist on race day)
- Responsible for training the Timers.
- Directs and coordinates all timing officials on race day
  - Responsible for securing all necessary race day equipment:
    - Watches
    - Batteries
    - display clock if available
    - electronic timing equipment if applicable
    - communications equipment required to facilitate timing
    - All necessary forms from the Meet Coordinator
    - The timing crew may require pencils, clipboards, felt pens for scoresheet, and any other supplies necessary for timing an event.
- Responsible for organizing the official start of all watches at the designated time.

# SPECIAL OLYMPICS BC - EVENT PLANNING GUIDE SPEED SKATING



## **Chief Place Judge**

#### Qualifications

- Must have successfully completed the BC Speed Skating Association's Level One Officials Course
- Experience in hosting Speed Skating competitions Generic or Special Olympic

#### Responsibilities

- Responsible for recording the order of finish as skaters cross the finish line.
  - In the case of a close finish the Chief Place Judge will make the call as to the official placing
- Assign Place Judge Assistants to 1<sup>st</sup>, 2<sup>nd</sup>, 3<sup>rd</sup>, 4<sup>th</sup>, 5<sup>th</sup>... n<sup>th</sup> place skaters as the finish line.

#### Secondary Officials Race Day - Assistant

#### **Referee – Assistants**

#### Track Stewards (2)

- Responsible for ensuring that the course markers are in place throughout the competition.
- Watering the course when directed by Referee
- Other duties as assigned by the Referee

#### **Recorder – Assistants**

#### Runners (2)

Responsible for running Timing and Place order sheets to the recorder

#### **Chief Timer - Assistants**

#### Timers (12)

- Responsible for taking the time of each skater as they cross the finish line.
  - Timers work in-groups of three. The official time of the skater will be the average of the three times and will be decided upon by the Chief Timer at the finish line.
  - The Chief Timer will assign teams of three timers to each skater prior to the start of the race.

#### Lap Recorders (2)

Responsible for keeping track of the laps for each skater.

#### Chief Place Judge – Assistants

#### Place Judges (5)

 Assist the Head Place Judge in recording the proper order of finish as skaters cross the finish line.

#### **Starter - Assistants**

#### Assistant Starter (1)

- Responsible along with the Starter of ensuring a fair and safe start.
- Responsible for identifying any false starts
- Responsible for stopping the race should a skater fall before the fall line.

#### **Clerk of Course – Assistants**

#### Guard Runners (2)

Responsible for taking skate guards from ice entrance to exit area.

#### Announcer (1)

- Responsible for calling events in advance
- Responsible for announcing the results of each event

# SPECIAL OLYMPICS BC - EVENT PLANNING GUIDE SPEED SKATING



# MEDICAL REQUIREMENTS

The following are the minimum requirements for medical coverage at a Speed Skating competition.

 Two (2) First Aid Attendants at Start and Finish, (minimum certification - Level III OFA -Occupation First Aid).

# AWARDS

All competitors are to be awarded participation ribbons with the athlete obtaining the fastest, second fastest and third fastest times in each gender, event and division receiving 1<sup>st</sup>, 2<sup>nd</sup> and 3<sup>rd</sup> place awards accordingly.

For Example: The fastest, second fastest and third fastest athlete in the following divisions would receive 1<sup>st</sup>, 2<sup>nd</sup> and 3<sup>rd</sup> place awards accordingly.

Event - 111m Gender - Female Division - F1 Event - 111m Gender - Female Division - F2 Event - 111m Gender - Female Division - F3

# SPECIAL OLYMPICS BC - EVENT PLANNING GUIDE SPEED SKATING



# **EQUIPMENT CHECK LIST**

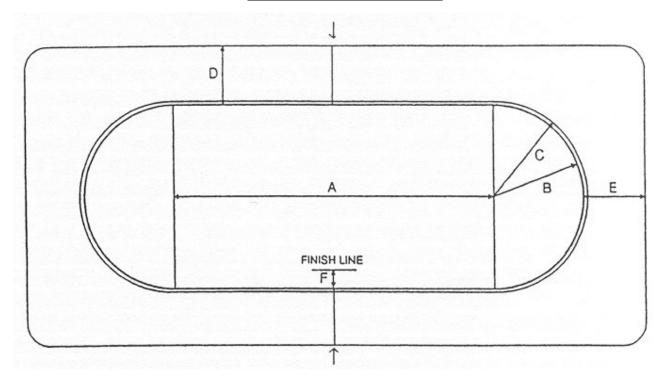
EQUIPMENT	NUMBER REQUIRED	CHECKED	
Safety Mats (See Annex D2 for number and placement)	According to SOC Rules		
Markers for Track	25-30		
.22 caliber starting pistol	1		
Set of drawing pegs	1 set		
Lap Cards (1 to 13 or more if there is a 3000m being offered)	13		
Stop Watches	12		
Lap Bell	1		
Blanks for starting pistol	50-75		
Clip boards	12-15		
Folding Tables	4		
Typewriter of computer	1		
Photocopies	1		
5 gallon buckets	4-5		
Rubber scrapers	4-5		
Paper	1 box		
Pencils	2 doz.		
Pens	2 doz.		
Masking Tape	1 roll		
Stapler	2		
Staples	1 box		
Liquid paper	1 bottle		
Scotch tape	1 roll		
Place Judge Forms	Dependent on Reg.		
Timers Forms	Dependent on Reg.		
Final Results Forms	Dependent on Reg.		
Awards - ribbons or medals	Dependent on Reg.		

# SPECIAL OLYMPICS BC - EVENT PLANNING GUIDE SPEED SKATING VENUE MAPS



# 111.12M Oval Track

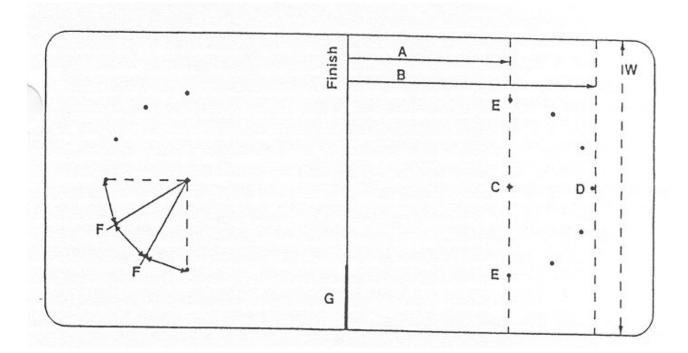
#### Start for 500 and 1500 meters



## Start for 111, 222, 333, 444, 666, 777, 1000, 3000 and 5000 meters

	60x30 meter rink	185ft x 85ft rink (56.388x25.908 meters)
A = Length of straight B = Curve C = Measuring curve D = Straight width (minimum) E = Width from apex block F = Actual width of straight + 1.5 me	28.85 meters 8.00 meters 8.50 meters 7.00 meters 7.57 meters eters	28.85 meters 8.00 meters 8.50 meters 4.95 meters 5.77 meters
111.12-metre track		
2 x A 2x 8.50 x p One lap	57.71 meters <u>53.41 meters</u> 111.12 meters	57.71 meters <u>53.41 meters</u> 111.12 meters
Laps in different distances 111 meters = 1 lap 222 meters = 2 laps 333 meters = 3 laps 444 meters = 4 laps 500 meters = 4 $\frac{1}{2}$ laps 666 meters = 6 laps	777 meters = 7 laps 1000 meters = 9 laps 1500 meters = 13 ½ laps 3000 meters = 27 laps 5000 meters = 45 laps	





- Indicate along the boards lateral reference point points "A" and "B". The diagram shows only The first track (red). Consult the table for the Blue and green tracks (i.e. A-. A+, etc.)
- 2) By running your measuring tape from the reference points across the rink, measure dimensions C, D and E and mark your ice surface at points indicated.
- 3) From point C, trace points F on an arc so as To mark your other eight reference points on The ice. These points must be equal distance from one another. Finally, trace starting lines (G) on the opposite side of the finish line.

#### Metric measurements

A- = 13.675 meters from centre line meters

A = 14.425 meters from centre line A+ = 15.175 meters from centre line B- = 21.675 meters from centre line

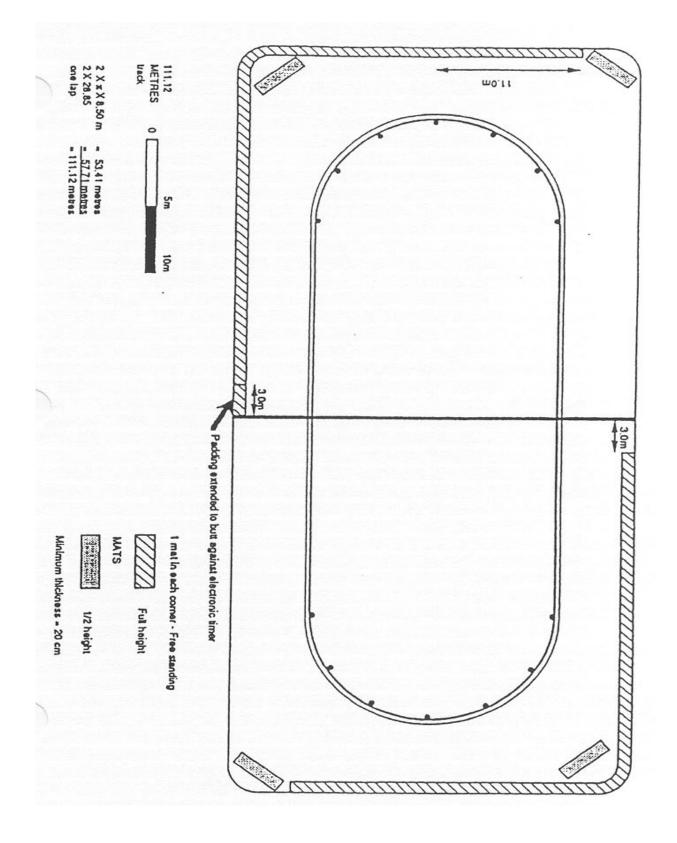
- B = 22.425 meters from centre line B+ = 23.175 meters from centre line
- C = half width of rink on A axis
- D = half width of rink on B axis
- E = 8.00 meters from C on A axis

F = 8.00 meters from C and separated by 4.14

G- = 1.50 meters behind centre line G = on centre line G+ =1.50 meters in front of centre line

# SPECIAL OLYMPICS BC - EVENT PLANNING GUIDE SPEED SKATING Placement of Safety Mats





SPECIAL OLYMPICS BC SPEED SKATING



**REGISTRATION FORM** 

	Region:	<del></del>	Local:		
Team Contact:					
Address:					
City:		Prov	ince:	Postal Code:	
Phone:		_ Fax:			
E-mail:					

Athlete Name	Gender	Age	Event	Seed Time/Distance
1)			1)	
			2)	
			3)	
			4)	
2)			1)	
			2)	
2)			3)	
			4)	
			1)	
3)			2)	
3)			3)	
			4)	
			1)	
4)			2)	
· /			3)	
			4)	
5)			1)	
			2)	
			3)	
			4)	
6)			1)	
			2)	
			3)	
			4)	
7)			1)	
			2)	
			3)	
			4)	

**Return Form to:**